EDUCATION MALAYSIA GLOBAL SERVICES (EMGS)

16th August 2021

NOTIFICATION ON MEDICAL CARD ISSUANCE BY ETIQA FAMILY TAKAFUL BERHAD (EFTB)

1. PURPOSE

1.1 The purpose of this bulletin is to provide information regarding medical card issuance for policies issued by Etiqa Family Takaful Berhad (EFTB).

2. IMPLEMENTATION

- 2.1 Etiqa Family Takaful Berhad (EFTB) are not issuing physical medical cards for policies purchased through EMGS. Students are required to download the Smile App from Google Play or App Store.
- 2.2 The Etiqa Smile App will be accessible once the policy enrolment process is updated in Etiqa's system. Kindly note that Education Institutions will be notified via STARS once the policy enrollment process has been completed.
- 2.3 Attached with this bulletin is a guide for downloading and registering the Etiqa Smile App.

Education Malaysia Global Services

16th August 2021



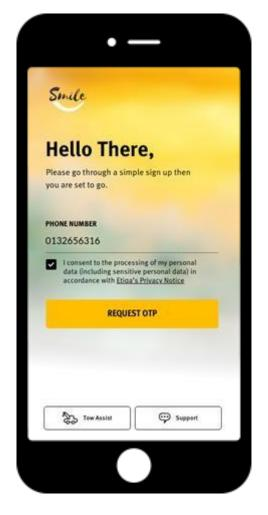
Download the Etiqa Smile App right away!

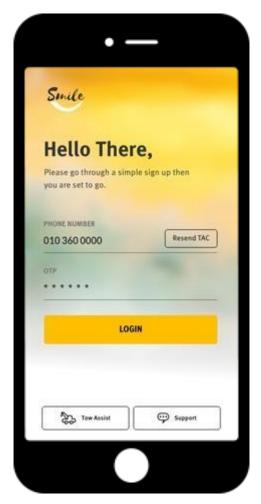






Step 1: Key in Mobile no to request OTP

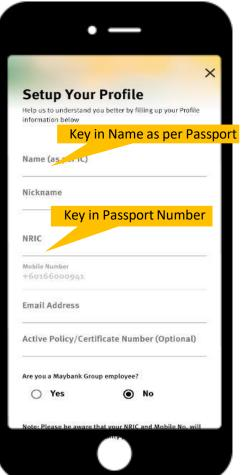


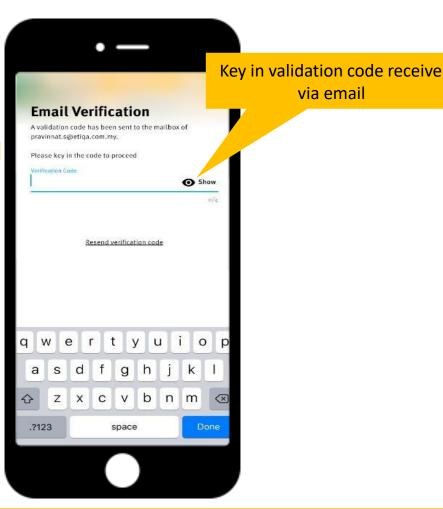




Step 2: Click "Healthcare" to Setup Profile





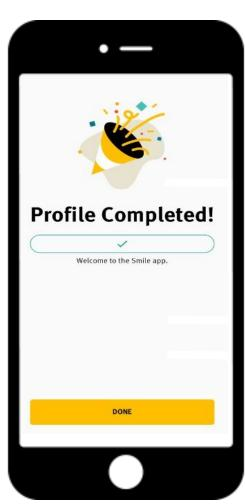




Step 3: Setup Passcode

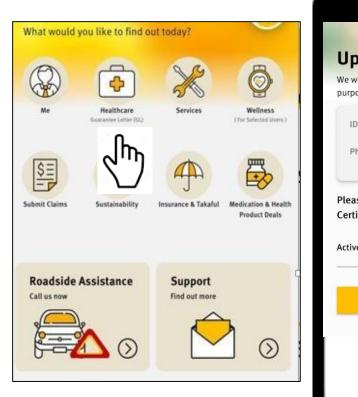
*This 6 digit passcode is required every time you access the Healthcare Module

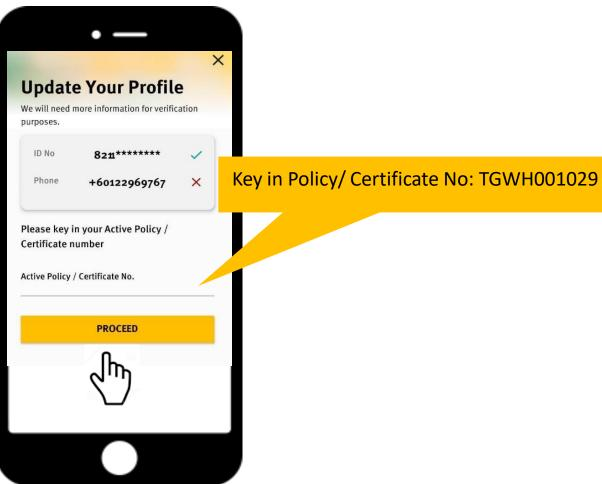






Step 4: Click "Healthcare" to update policy/ certificate no







Smile App for members covered with Etiqa



Healthcare Module

- ✓ To navigate nearest Panel Providers
- ✓ View GL & Status
- ✓ View Room Entitlement (if applicable)
- ✓ View Outpatient Balance limit (if applicable)
- ✓ Request Outpatient GL (if applicable)

Submit Claims

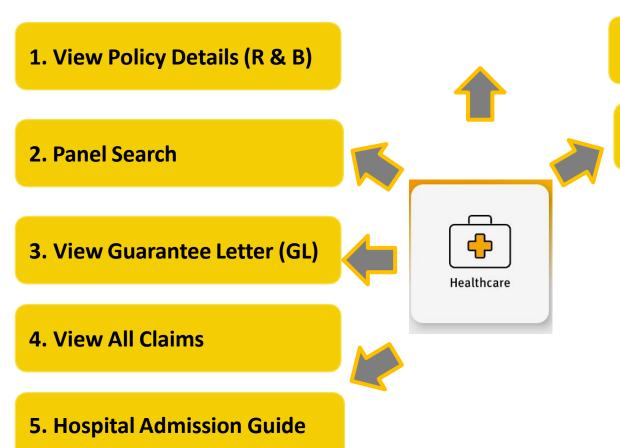
✓ Submit Reimbursement Medical Claims

Medication & Health Product Deals

For Corporate Outpatient members only.

✓ Request for Long Term Medication Refill





6. View Balance Limit

For Outpatient Coverage only

7. Request Outpatient GL

For Outpatient Coverage with Cashless Outpatient Specialist Benefit only

eŢiQa

Healthcare Module Features

Inpatient

Outpatient



Swipe left to view other Medical Coverage with Etiqa


Only for Group Outpatient Coverage





Healthcare Module Features_Inpatient Coverage





Click to view your dependent's coverage.


Click to view Annual Limit & Room Entitlement

Click View Guarantee Letter (GL) to view GL's issued for admission Click View to view reimbursement claims Click Panel Providers to navigate to the nearest panel hospital Click Hospital Admission guide to watch a video on hospital admission



Healthcare Module Features_Outpatient Coverage



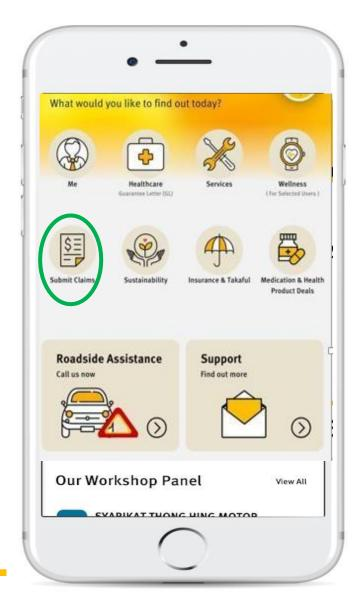


Click to view your dependent's coverage.

Click to outpatient entitlement and balance

Click View Guarantee Letter (GL) to view GL's issued for outpatient specialist Click View to view Clinical and reimbursement claims Click Panel Providers to navigate to the nearest panel hospitals and clinics Click Hospital Admission guide to watch a video on hospital admission





Submit your Medical Claims via SMILE App now!

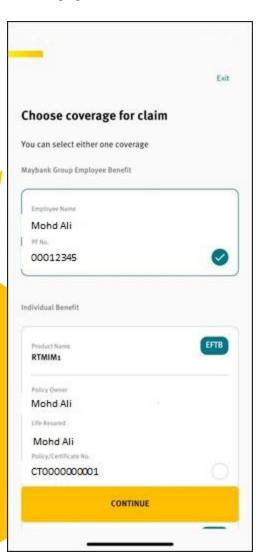
- ✓ Do not need to submit original hardcopy documents
- ✓ Claims can be submitted immediately after the visit
- ✓ Claims payment within 5 working days





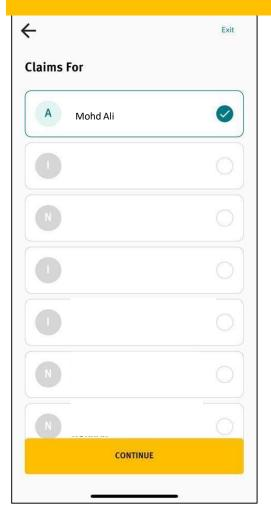
Click to submit medical claims

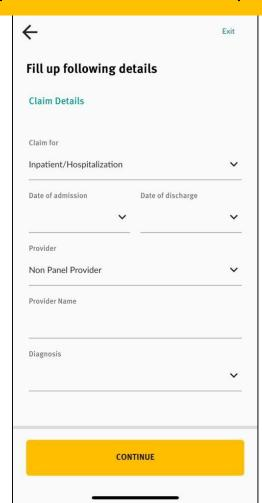
All medical eligible for medical claims will be displayed for member to select. Member only allowed select ONE policy to claim from.

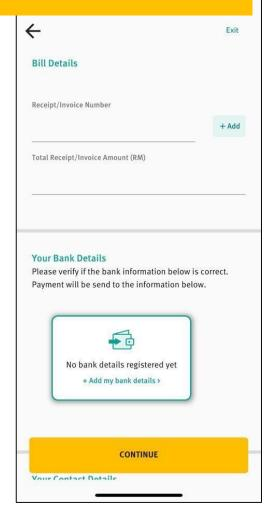




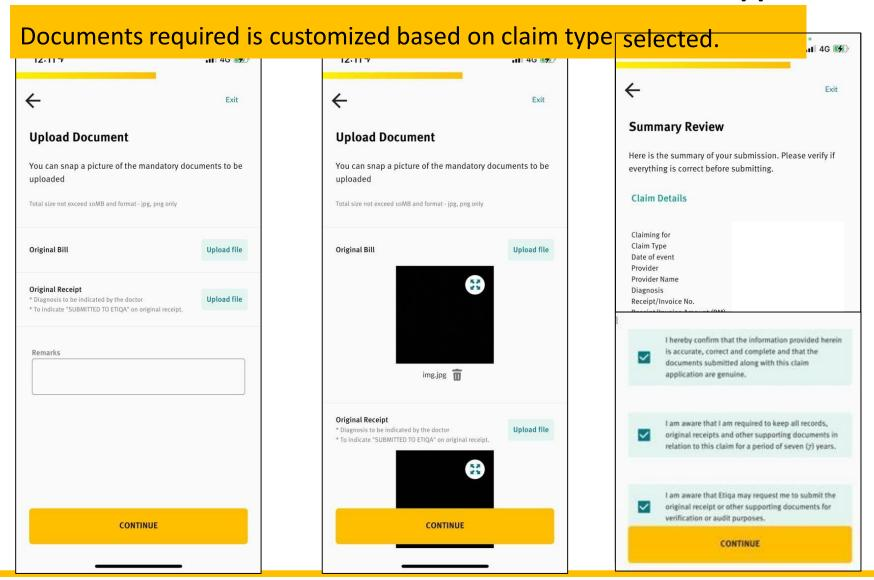
To select member and update claim details as per below screens.



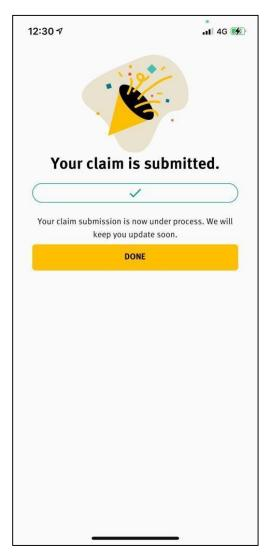


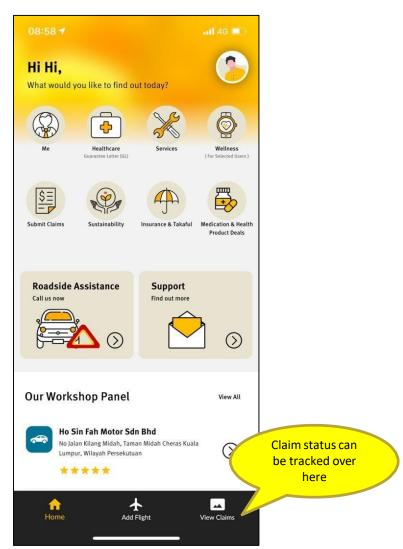






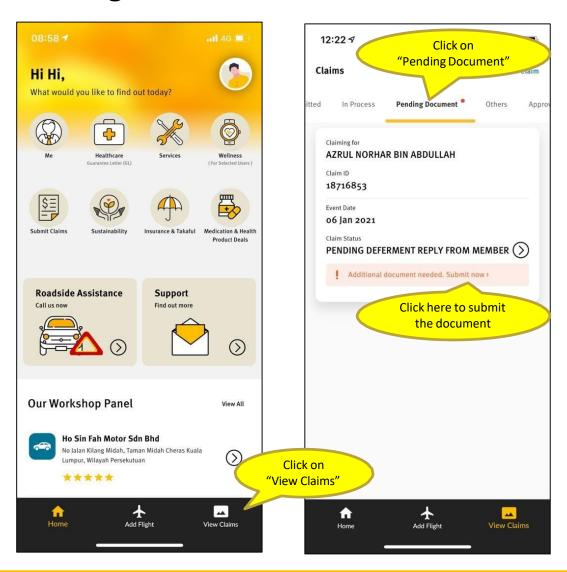


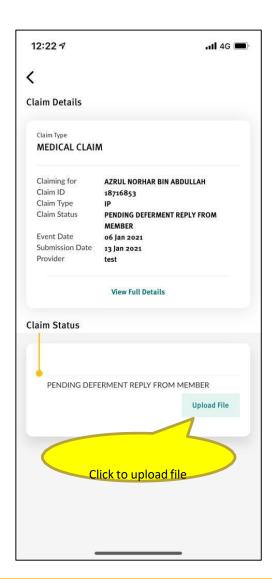






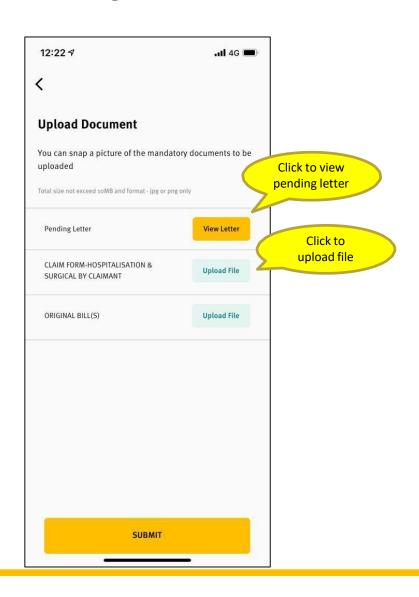
Pending Claim Submission

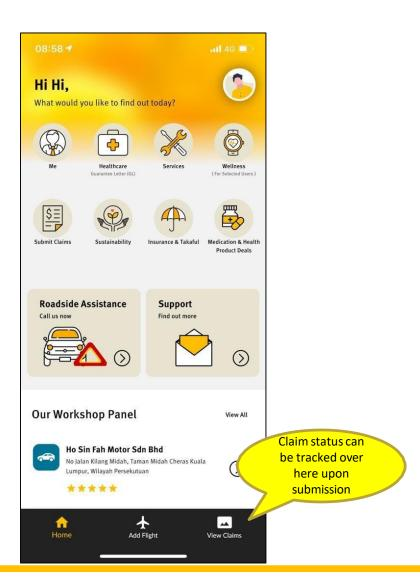






Pending Claim Submission

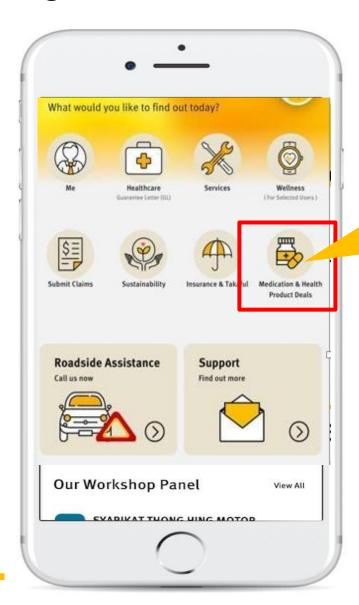






Long Term Medication Refill via SMILE App





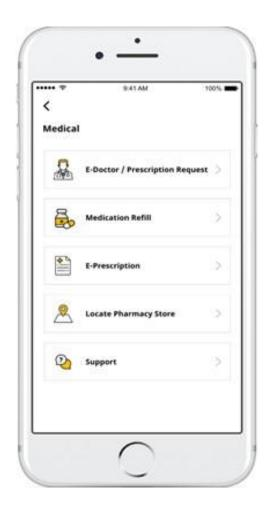
You can now request for your long term medication refill via SMILE App and get it delivered to your doorstep with no extra cost.

Benefits of using Panel Pharmacy (Big Pharmacy)

- ✓ Average saving of 30% for Long Term Medications
- ✓ Savings on Consultations Fee
- ✓ Medication delivered to your doorstep
- ✓ Annual Limit can be managed better



Medication Module_SMILE APP



- i. e-Doctor/Prescription Request
- ii. Medication Refill (With prescription)
- iii. e-prescription
- v. Locate Pharmacy
- v. Support



e-Doctor/ Prescription Request

Select Panel Doctor

Select Doctor from Panel Doctor on Duty



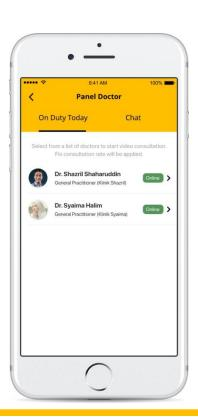
Start Video/ Chat Consult

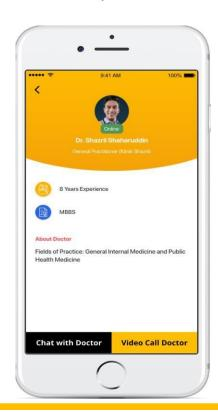
Consult and get Prescription at the comfort from your Home/Office

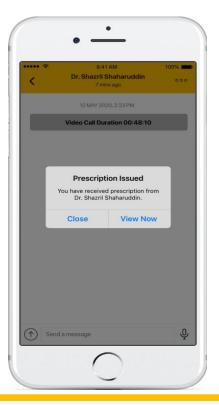


Prescription Issued

e-Prescription issued after consultation









e-Doctor/ Prescription Request

Select Panel Doctor

Select Doctor from Panel Doctor on Duty




Start Video/ Chat Consult

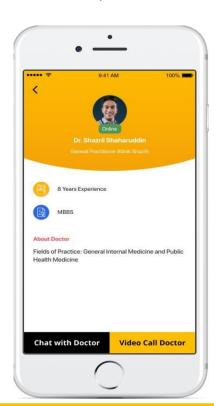
Consult and get Prescription at the comfort from your Home/Office




Prescription Issued

e-Prescription issued after consultation









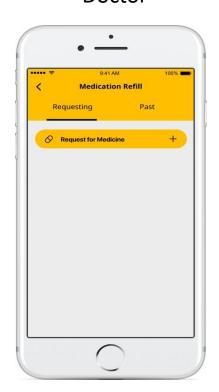
Medication Refill Request

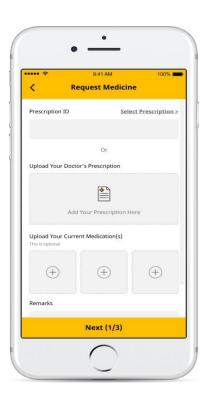
Request For Medicine Upload Prescription Upload Other Images Submit Request

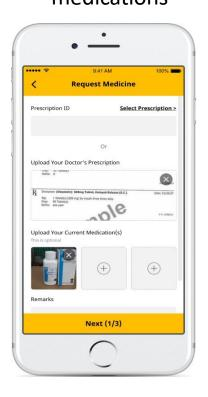
If you have Snap OR attach Prescription from your Doctor

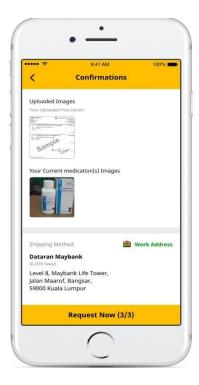
Add picture of Click Request Now prescription photo appointment card/current medications

upon confirmation





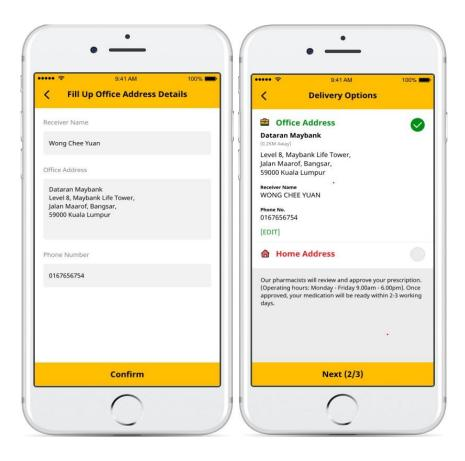




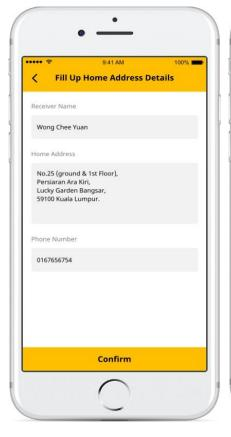


Medication Delivery

Office Delivery



Home Delivery







Other Functions

Prescription History

Consult History

Pharmacy

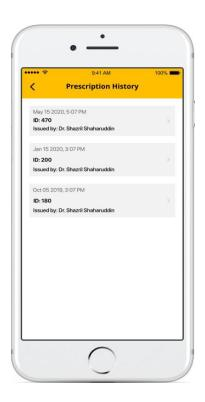
Customer Support

In App prescription records

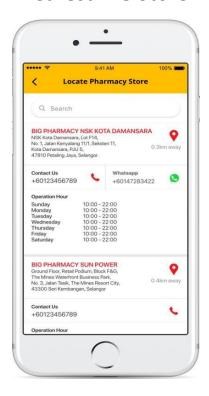
View Chat History with Doctor

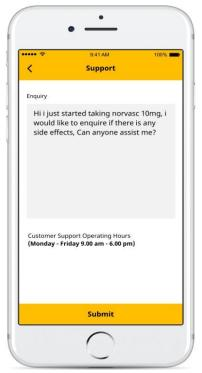
Locate and Contact nearest BIG Store

Contact our Pharmacist for any











Support



Or Email enquiry to smilesupport@etiqa.com.my

* Android devices does not allow user to screenshot

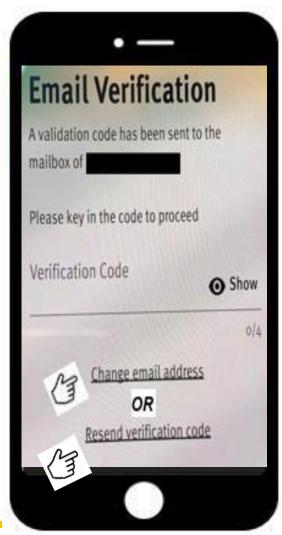


Common Q&A



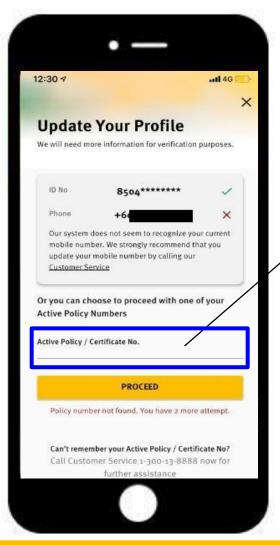
Q1: I did not received email verification code?

✓ Click on "Resend verification code" **OR** "Change email address"





Q2. Do I have to key in each certificate no to access the Healthcare module if I have more than one medical coverage with Etiqa?

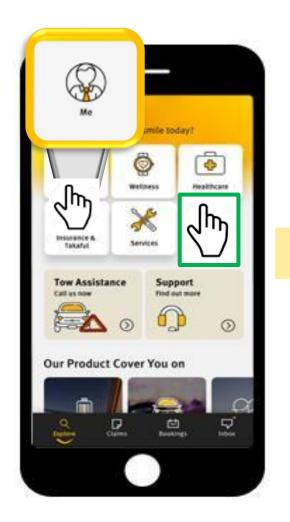


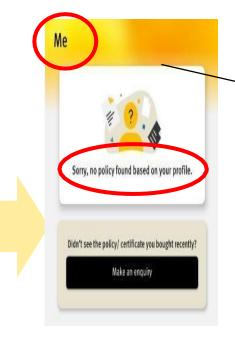
Answer:

No, just need to key in ONE Certificate numbe & you will be able to view all medical coverage with Etiqa



Q3: "Sorry, no policy found based on your profile"- (Me tab)





Answer:

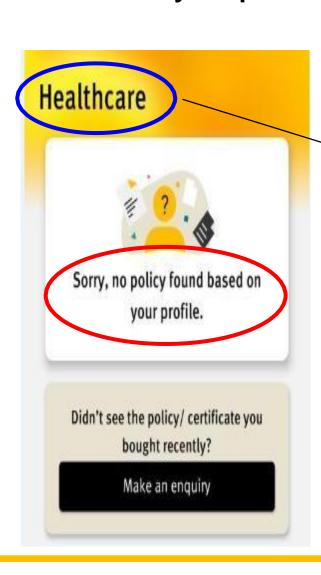
✓ Member wrongly clicked on ME module instead of Healthcare.

*(ME module is accessible for members with Life/ General Policies with Etiqa)



Q3: "Sorry, no policy found based on your profile" – (Healthcare Tab)





Answer:

- ✓ Member's data is not in Etiqa's system
- ✓ NRIC updated in profile page is incorrect

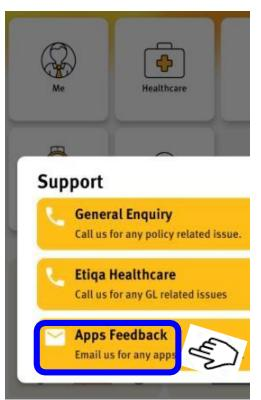


Q4: How do I update/correct my NRIC number?

- a) If error in Mobile App (Data entry error during profile update)
- ✓ Click on support on the app and email Etiqa a copy of your NRIC.





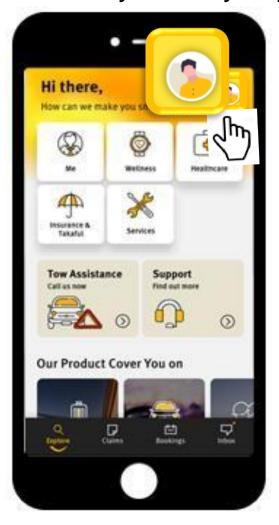


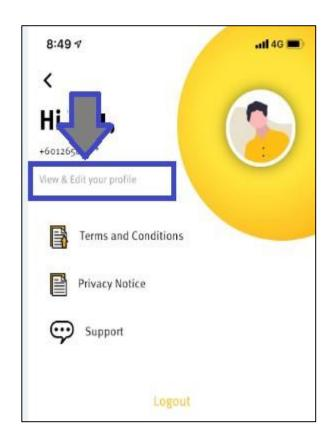
- b) If error due to Incorrect declaration of NRIC by corporate HR
- ✓ Have to update corporate HR



Q5: How do I update/change my email address after login?

✓ You may click on your profile page; "View & Edit"



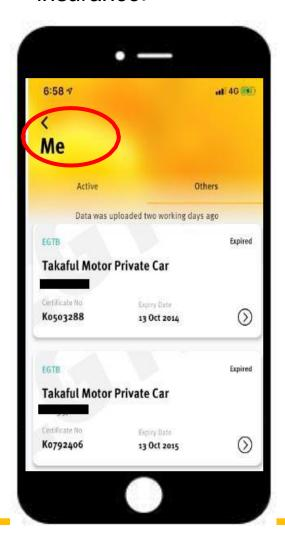






Q6: Can I access ME module in SMILE App?

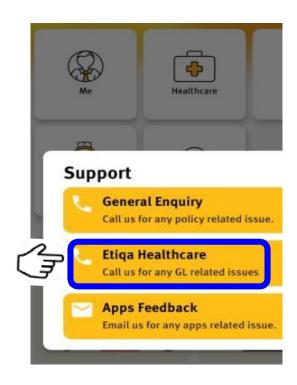
✓ Yes, if you have ANY active policy with Etiqa Insurance or Takaful; eg: Motor insurance.





Q7. How do I know my inpatient and outpatient medical limits?

- ✓ For outpatient coverage, click on view details to view balance limit
- ✓ For inpatient coverage you may also call Etiqa Healthcare at 1800 88 9998 to check your balance limit.





Q8. Do I need to still submit the original receipt after submitting my reimbursement claims via the app?

- ✓ No. However if there are any discrepancies, Etiqa may request for the original receipt to be submitted.
- ✓ "Submitted to Etiqa" MUST be written in PEN.





Q9. I can't find "Maybank" Bank name when I submit reimbursement claim?

- ✓ Malayan Banking Berhad = Maybank
- ✓ It's the fist on the list as that's our preferred bank

Q10. This is my first time submit claim. I can't upload the image (iOS)

✓ Go to Setting

Privacy

Photos

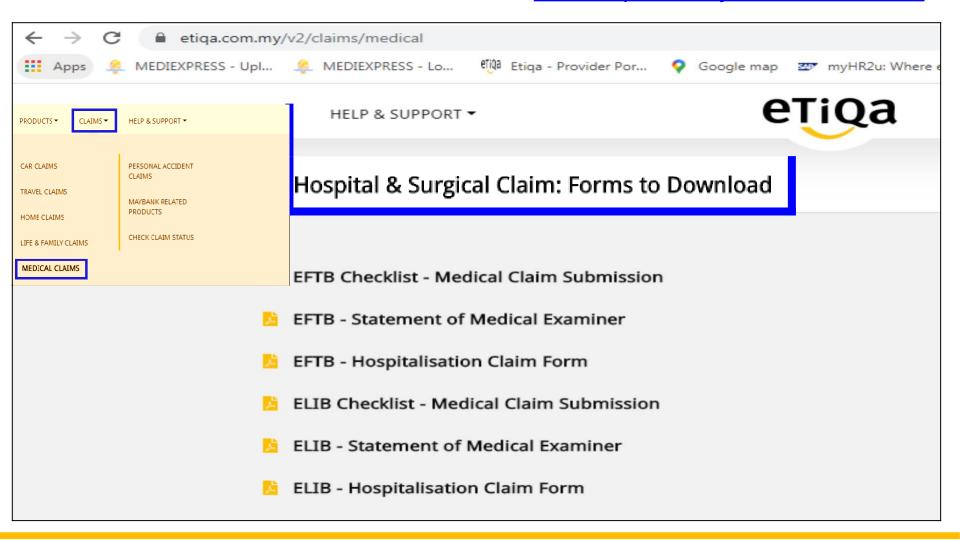
Smile App

select "Read and Write"



Q11. Where do I get the claim form for reimbursement?

✓ You can download the medical claim form @ www.etiga.com.my/v2/claims/medical





Q12. What is the minimum mobile device requirement to use the app?

- ✓ The mobile device operating system must be iOS 10.0 and above or Android version 4.0 and above
- ✓ The mobile device must not be jailbroken or rooted
- ✓ The mobile device must have internet connection.



Thank you

